ProPlex® Fibre Rock & Roll Tactic Fibre Optic Cable


Rock & Roll Tactical

The World's Most Durable Fibre Optic Cable - More than Military Tactical, this Is "Rock & Roll Tactical"!

Protect your critical show data with rugged ProPlex Fibre. Designed by TMB, the world leader in entertainment and staging cabling, ProPlex Fibre is built to be the world's most durable portable fibre cable. For the ultimate in reliability and protection of critical show data in the entertainment and staging markets, the cables provide maximum impact, crush and cut resistance in a flexible easy-to-coil, kink-resistant design.

ProPlex Fibre Rock & Roll Tactical – PCF4OM3PSB15 (quad multi-mode), PCF4SMPS (quad single-mode), and PCF12SMPSB (12-way single-mode)


ProPlex "Rock & Roll Tactical" cables feature double cut-proof military-grade jackets, reinforced with 100% coverage, galvanized braided steel armoring (multi-mode). Improved, tighter bend radius permits greater installation flexibility and reliability. Additionally, the internal fibres are protected with a heavy coating of Kevlar Aramid Fibres.



Also available:

ProPlex Fibre Super Tactical – PCF4OM3PT (multi-mode)

Features Kevlar Aramid strength members and extra-thick (4.8 mm), military-grade double jacket for exceptional protection from repeated bending and coiling.



Innovative, Performance-Driven Show Technology Since 1983

Los Angeles +1 818-899-8818

London +44 (0)20-8574-9700

New York +1 201-896-8600

Beijing +86 10-8492-1587

Toronto +1 519-538-0888

tmb.com



Design and Materials

		Super Tactical			
	Multi-mode Quad	Single-mode Quad	Single-mode 12-fibre	Multi-mode Quad	
Part number	PCF4OM3PSB15	PCF4SMPS	PCF12SMPSB	PCF4OM3PT	
Number of Fibres	4	4	12	4	
Buffer Material		Polyeste	Elastomer		
Buffer Diameter		900 μm			
Color code		Per TIA/EIA 598-C			
Strength Elements	Aramid Yarns				
Inner Jacket Material	PUR None			None	
Armoring	Braided Galvanized Steel Wire			None	
Outer Jacket Material	PUR				
Outer Diameter	7.8 mm +/- 0.3 mm	8.5 mm +/- 0.3 mm	10.2 mm +/- 0.3 mm	8.5 mm +/- 0.3 mm	
Weight	74 kg/km	95 kg/km	129 kg/km	62 kg/km	
Outer Jacket Color	Black				
Marking	PROPLEX ROCK & ROLL TACTICAL QUAD FIBRE OM3 MULTI- MODE BRAIDED STEEL WIRE ARMOR (Lot/Meter Length)	PROPLEX FIBRE QUAD SM SWA (Lot/ Meter Length)	PROPLEX ROCK & ROLL TACTICAL 12 FIBRE SINGLE-MODE BRAIDED STEEL WIRE ARMOR (Lot/Meter Length)	PROPLEX FIBRE SUPER TACTICAL QUAD OM3 (Lot, Metre Length)	

Standards

	PCF4OM3PSB15	PCF4SMPS	PCF12SMPSB	PCF4OM3PT
Applicable Standards	IEC 60794, IEC 60794-1-21/22, ISO/IEC 11801, TIA/ EIA-568		IEC 60794	
Installation	Guidelines as per IEC 60794-1-1 Annex A			

Performance

	PCF4OM3PSB15	PCF4SMPS	PCF12SMPSB	PCF4OM3PT
Max. Tensile Strength -Short Term	2600 N	2500 N	2600 N	2500 N
Max. Tensile Strength -Long Term	1500 N	1500 N	1500 N	1500 N
Impact Resistance	20 N*m	20 N*m	20 N*m	20 N*m
Max. Crush Resistance	2000 N/cm	2000 N/cm	2000 N/cm	800 N/cm
Min. Bend Radius for Installation	20x Dia.	20x Dia.	20x Dia.	80 mm
Min. Bend Radius for Operation	20x Dia.	20x Dia.	20x Dia.	60 mm
Repeated Bending	2000 cycles	2000 cycles	2000 cycles	10000 cycles
Torsion (L=125 x d)	10 cycles	10 cycles	10 cycles	TBD
Max. Operating Temperature	+85 °C	+85 °C	+85 °C	+75 °C
Min. Operating Temperature	-55 °C	-55 °C	-55 °C	-40 °C
Max. Installation Temperature	+45 °C	+45 °C	+45 °C	TBD
Min. Installation Temperature	-20 °C	-20 °C	-20 °C	TBD
Max. Storage Temperature	+85 °C	+85 °C	+85 °C	+85 °C
Min. Storage Temperature	-55 °C	-55 °C	-55 °C	-50 °C
UV resistance	Yes	Yes	Yes	Yes

Multi-Mode Fibre Specifications

•				
ISO/IEC 11801 Performance Category			OM3 ⁽¹⁾	
Attenuation		@ 850 nm	≤ 3.0 dB/km	
		@ 1300 nm	≤ 1.0 dB/km	
OFL Bandwidth ⁽²⁾		@ 850 nm	≥ 1500 MHz•km	
		@ 1300 nm	≥ 500 MHz∙km	
Efffective Moda	al Bandwidth @	850nm	≥ 2000 MHz•km	
Supported Eth	ernet Link Leng	ths (max.)		
1GbE ⁽³⁾	@ 850 nm (10	00BASE-SX)	970 m ⁽⁶⁾	
IGDE	@ 1300 nm (1	000BASE-LX)	550 m ⁽⁶⁾	
10GbE ⁽⁴⁾	@ 850 nm (10GBASE-SR)		300 m	
TOGDE	@ 1300 nm (1	0GBASE-LX4)	300 m	
40/100 GbE ⁽⁵⁾	@ 850 nm (40/	100 GBASE-SR4/10)	100 m	
Numerical Ape	rture		0.20 ± 0.015 mm	
Core Diameter			50 ± 2.5 μm	
Cladding Diam	eter		125 ± 1 µm	
Core Non Circularity			≤ 4 %	
Cladding Non-Circularity			≤ 0.7 %	
Core/Cladding Offset			≤ 1.5 µm	
Coating Diameter (Un-dyed)			245 ± 10 μm	
Proof-Test Level			0.7 GN/m2	
la deced	100 turns	on 37.5mm radius	0.5 / 0.5 dB (max.) 850nm/1300nm	
Induced Macrobend Attenuation	2 turns on	15mm radius	0.1 / 0.3 dB (max.) 850nm/1300nm	
, atomation	2 turns on	7.5mm radius	0.2 / 0.5 dB (max.) 850nm/1300nm	

- 1. Per IEC 60793-2-10 type A1a.2 and TIA 492AAAC 2. Per IEC 60794-1-41 and TIA/EIA 455-204
- 3. Per IEEE 802.3z
- 4. Per IEEE 802.3ae
- 5. Per IEEE 802.3ba
- 6. Per IEEE 1GbE link model
- 7. Per IEEE 802.3

Single-Mode Fibre Specifications

onigio mo	40 1 1510			
Attenuation		@ 1310 nm	≤ 0.40 dB/km	
		@ 1550 nm	≤ 0.30 dB/km	
Dispersion	between 1285 and 1330 nm (O Band)		≤ 3.5	
	between 1530 and 1565 nm (C Band)		≤ 18	
	between 1565 and 1625 nm (L Band)		≤ 22	
Zero Dispersion	n Wavelength		1312±12 nm	
Zero Dispersion	n Slope		≤ 0.092 ps/(nm²•km)	
Supported Ethernet Link Lengths (application dependant)			ion dependant)	
1GbE ⁽⁷⁾	@ 1310 nm (1000BASE- LX)		2000 m	
10GbE ⁽⁷⁾	@ 1310 nm (10GBASE- LR/LW)		2000 m	
40GbE ⁽⁷⁾	@ 1310 nm (40GBASE- LR4)		2000 m	
Mode Field @ 1310 nm			9.2±0.4 μm	
Diameter	@ 1550 nm		10.4±0.6 μm	
Cable Cut-Off V	Cable Cut-Off Wavelength		≤1260 nm	
PMD (Individua	PMD (Individual fibre)			
Cladding Diameter			125±0.7 μm	
Core/Cladding Concentricity Error			≤ 0.5 µm	
Cladding Non-Circularity		≤1.0 %		
Coating Diameter (un-dyed)		245±5 μm		
Proof-Test Level		0.7 GN/m ²		



Cross Section
PCF4OM3PSB and
PCF4SMPS
Rock & Roll Tactical



Cross Section PCF12SMPSB Rock & Roll Tactical



Cross Section PCF4OM3PT Super Tactical

ProPlex Fibre Cable Assemblies

Also in stock at TMB are ready-made ProPlex Quad Fibre assemblies, available for immediate shipment. Stock assemblies feature Neutrik OpticalCon™ Quad or Duo connectors, complete with protective caps.

Note: We make our OpticalCon Duo assemblies with Quad cable. The symmetrical, square, Quad configuration protects the fibres from damage by crushing much better than two fibres, where one often ends up on top of the other. Cost difference between two and four fibres is negligible, while four fibres are considerably more durable.

Standard stock assembly lengths are: 1.5, 5, 30, 150 and 300 metres. The 30 and 150 metre assemblies are supplied on a professional-grade cable reel, in a lightweight travel case. The 300 metre assemblies include reel only (except on special order). All other stock lengths are supplied in a protective Cordura carrying bag. Other assembly lengths, cables and connector types are available by special order.



- 2 or 4 PC optical channels for optimised point-topoint LC inter-connectivity.
- Ruggedized, durable all-metal housing.
- Spring-loaded push-pull locking mechanism for excellent cable retention.
- OpticalCon protection covers standard on ProPlex Fibre cable assemblies and ProPlex Devices.
- Reel and lightweight fibre case included with standard 30 and 150 metre assembly lengths. Also available as an option for custom lengths. The case is ideal for light protection, or to protect the fibre reel inside a larger heavy-duty flight case or trunk.

Length	Case Size	Reel Size	Reel Weight
5 400M	20x16x12 in.	19.1x15x11.2 in.	10.3 lb
5-100M	508x406x305 mm	485x380x285 mm	4.7 kg
101-150M	23x19x13 in.	21.8x17.6x12.2 in.	11.9 lb
	584x483x330 mm	554x445x310 mm	5.4 kg
151-300M	n/a	28x22.8x9.9 in.	30.6 lb
	n/a	710x580x250 mm	13.9 kg

Neutrik OpticalCon Protective Covers







Neutrik OpticalCon Protective Covers

- OpticalCon covers standard on fibre optic assemblies and applicable ProPlex Devices.
- Rugged sealing covers fully protect fibre contacts from dust and dirt.
- When Line and Chassis connectors are mated, covers also mate to prevent any contamination.


ProPlex® Fibre 4- and 12-Way Fibre Fanout and Breakout Assemblies

Unprecedented durability in fibre fanout and breakout assemblies. Designed for long-term, hard use on the road!

- Innovative, metal-armoured breakout sleeving. Provides outstanding protection and strain relief.
- Single- and multi-mode versions available
- Built to order with custom, printed heatshrink and/or labels
- LC, ST, and SC connectors
- Dust caps protect fibre ends
- 4- and 12-way fanouts, OpticalCon R&R Tactical Quad fanouts, and OpticalCon Quad breakouts available



OpticalCon Quad breakout



Innovative, Performance-Driven Show Technology Since 1983

Los Angeles +1 818-899-8818

London +44 (0)20-8574-9700

New York +1 201-896-8600

Beijing +86 10-8492-1587

Toronto +1 519-538-0888

tmb.com

